AutoPart: Automating Schema Design for Large Scientific Databases Using Data Partitioning

Stratos Papadomanolakis

Carnegie Mellon University stratos@cs.cmu.edu

Anastassia Ailamaki Carnegie Mellon University natassa@cmu.edu

Abstract

Database applications that use multi-terabyte datasets are becoming increasingly important for scientific fields such as astronomy and biology. Scientific databases are particularly suited for the application of automated physical design techniques, because of their data volume and the complexity of the scientific workloads. Current automated physical design tools focus on the selection of indexes and materialized views. In large-scale scientific databases, however, the data volume and the continuous insertion of new data allows for only limited indexes and materialized views. By contrast, data partitioning does not replicate data, thereby reducing space requirements and minimizing update overhead. In this paper we present AutoPart, an algorithm that automatically partitions database tables to optimize sequential access assuming prior knowledge of a representative workload. The resulting schema is indexed using a fraction of the space required for indexing the original schema. To evaluate AutoPart we built an automated schema design tool that interfaces to commercial database systems. We experiment with AutoPart in the context of the Sloan Digital Sky Survey database, a real-world astronomical database, running on SQL Server 2000. Our experiments demonstrate the benefits of partitioning for large-scale systems: Partitioning alone improves query execution performance by a factor of two on average. Combined with indexes, the new schema also outperforms the indexed original schema by 20% (for queries) and a factor of five (for updates), while using only half the original index space.

1 Introduction

Scientific experiments in fields such as astronomy and biology typically require accumulating, storing, and processing very large amounts of information. The ongoing effort to support the Sloan Digital Sky Survey (SDSS) [9][18] provides a comprehensive example for both the terabyte-scale storage requirements and the complex workloads that will execute on future database systems. Similarly, the Large-aperture Synoptic Survey Telescope (www.lsst.org) dataset is expected to be in the scale of petabytes (the data accumulation rate is calculated at 8 terabytes per night). Typical processing requirements on these datasets include decision-support queries, spatial or temporal joins, and versioning. The combination of massive datasets and demanding workloads stress every aspect of traditional query processing.

In environments of such scale, query execution performance heavily depends on the indexes and materialized views used in the underlying physical design. The database community has recently focused on tools that utilize workload information to automatically design indexes [1][5][13]. Currently, all major commercial systems ship with design tools that identify access patterns in the input workload and propose an efficient mix of indexes and materialized views to speed up query execution. Typically, the tools tend to generate a set of "covering" indexes per query to enable index-only query processing (essentially, these indexes implement and ordered partition of the table). In the case of large-scale applications like SDSS, performance depends upon a large set of covering indexes, since accessing the large base tables (even through nonclustered indexes) is prohibitively expensive.

Large numbers of covering indexes are expensive to store and maintain, as data columns from the base table are replicated multiple times in the index set. Adding multiple indexes to multi-terabyte scientific databases typically increases the database size by a factor of two or three, and incurs a significant storage management overhead. In addition, indexing complicates insertions and updates. For instance, new experimental or observation data is often inserted in the database and derived data is recalculated using new models. During update operations, all "replicated" new and updated data values must be sorted and written multiple times for all the indexes. Insertion and update costs increase as a function of the number of tuples inserted or modified. If update or storage constraints do not exist, the workload can always be processed using a complete set of covering indexes. Such a scenario, however, is unrealistic for large-scale scientific databases, where both insertion and storage management costs are seriously considered.

This paper describes AutoPart, an algorithm that partitions the tables in the original database according to a representative workload. AutoPart is incorporated into an automated schema design tool that interfaces to commercial database systems. By first designing a partitioned schema and then building indexes on the new database, queries can scan the base tables efficiently as well as a smaller set of indexes, thereby alleviating unnecessary storage and update overhead. Because data partitioning increases spatial locality, it improves memory and disk system performance when the covering index set cannot be built due to storage or update constraints. This paper makes the following contributions:

- We introduce AutoPart, a data partitioning algorithm. AutoPart receives as input a representative workload and utilizes categorical and vertical partitioning as well as selective column replication to design a new highperformance schema.
- To evaluate AutoPart we build an automated schema design tool that can interface to commercial systems and utilize cost estimates from the DBMS query optimizer.
- We experimentally evaluate AutoPart on the SDSS database and workload. Our experiments (i) evaluate the performance improvements provided by partitioning alone, without the use of indexes and (ii) quantify the performance benefits of partitioned schemas when indexes are introduced in the design.

Our experimental results confirm the benefits of partitioning: Even without the use of indexes, a partitioned schema can speed up query execution by almost a factor of two when compared to the original schema. Partitioning alone improves query execution performance by a factor of two on average. Combined with indexes, the new schema also outperforms the indexed original schema by 20% (for queries) and a factor of five (for updates), while using only half the original index space.

This paper is structured as follows: Section 2 summarizes related work. Section 3 discusses the partitioning problem in greater detail, while in Section 4 we present the AutoPart algorithm. Section 5 discusses the AutoPart architecture. Section 6 presents our experimental results and Section 7 our conclusions.

2 Related work

The following sections present related work on (i) partitioning of database relations, (ii) index and materialized view selection and (iii) support for partitioning.

2.1 Partitioning

To optimize performance, database researchers have proposed data placement and partitioning schemes [6][21]. Vertical partitioning is known to optimize I/O performance since the early days of relational databases [19]. Several studies [11][14][15] exploit *affinity* within a set of attributes (a measure of how often queries use attributes together in a representative workload). Combined with a clustering algorithm, affinity determines a reasonable assignment of attributes to vertical fragments. Attribute affinity identifies clusters by collecting statistics about the attribute usage by queries, and can therefore scale to large workloads. Its disadvantage is that it is decoupled from the system's optimizer and the query execution engine, and thus human intervention is eventually required to validate the quality of the recommended partitioned designs. An extension to the previous approaches incorporates query processing using cost estimates given a table configuration [7]. The paper defines a set of analytical formulae that model vertical partitioning as an integer programming optimization problem. Modern practice, however, suggests that explicit analytical functions are of limited value, since they are rarely in accordance to the real cost models in modern query optimizers and cannot be easily applied on complex queries or on complex execution engines.

Similarly to today's tools for automatically evaluating database indexes, a software cost estimation module examines candidate configurations and computes their expected cost [10]. Candidate configurations are determined through a heuristic that iteratively combines attributes, minimizing the total workload cost at each step. Although the proposed scheme is simple and reduces total workload cost at each iteration, it does not incorporate workload-specific information such as the sets of attributes referenced by each query.

For the horizontal partitioning of database tables, [3] uses the predicates in the workload to generate first a set of disjoint horizontal fragments. The fragments are then combined to minimize an application-dependent cost function. An idea similar to categorical partitioning [4] is used for the more efficient execution of *group* queries.

2.2 Index and Materialized view selection

The method of choice for modern, state-of-the-art automatic design tools is the combination of heuristic search methods with the system's own query optimizer. Index selection tools for relational databases [1][5][13] and the automatic declustering techniques for parallel DBMS [17] are based on the optimizer's cost estimates. The index selection problem is closely related to vertical partitioning: since the base table structure is perceived as a static property of the database, a viable alternative for reducing the I/ O requirements of a query workload is the use of covering, multi-attribute indices to facilitate index-only data access. Such indexes essentially are ordered vertical partitions. The only difference is that indexes are redundant structures, therefore a popular column is replicated multiple times in the final design. Given that the original relations are not necessarily optimized for a particular workload, these tools are often face a difficult problem, since the use of every additional index increases update overhead and data redundancy.

2.3 Support for partitioning

There has been work on extending the relational engine to support some form of data partitioning. The most recent work ,Fractured Mirrors [16], is a storage scheme targeting the Decomposition Storage Model (DSM). DSM [6] first replaced the original relations by single-attribute fragments, and constructed an index on each fragment inde-

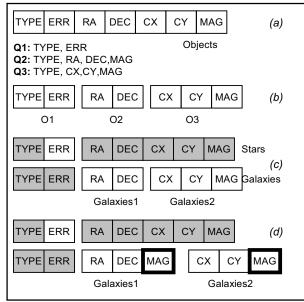


FIGURE 1: *Partitioning example. (a) original schema.* (b) *schema after vertical partitioning. (c) schema after categorical and vertical partitioning. (d) schema after categorical and vertical partitioning with attribute replication.*

pendently from the workload. DSM penalizes queries that use a large fraction of the relation's attributes with extra joins. Fractured mirrors remedy DSM performance by (a) using thick tuples to reduce the cost of DSM joins and (b) storing both the partitioned and the non-partitioned versions of the database, and combining them during query optimization and execution. Our work aims at performing workload-conscious partitioning on the initial database while keeping one copy of the database around, and can be combined with mirroring for even better performance.

DSM is also used in the Monet [2] database management system. Monet is optimized for memory resident databases and relies on specialized joining algorithms for reducing the cost of combining multiple single-attribute fragments in main memory. Our work explores the application of workload-based partitioning (not necessarily DSM-like) for general purpose relational systems.

GMAP [20] decouples the logical structure of the database from the physical structures storing the data. A number of physical design alternatives are examined, including vertical partitioning of relations and replication of attributes. GMAP provides algorithms for the translation of queries expressed in terms of the logical schema so that they can efficiently access the underlying physical structures, or for updating the physical level data according to changes in the logical level. GMAP is complementary to our work: It provides a framework that can support modifications of the schema in the physical level. It does not cover the problem of *identifying* the optimal partition-

ing schemes for a given workload, rather it provides the primitives that allow a system to transparently support changes in its physical layer.

3 Workload-based data partitioning

In this section, we first briefly describe the vertical partitioning idea and the factors that limit its efficiency. We then explain how *categorical partitioning* and *replica-tion* can alleviate the problem, using examples drawn from real scientific databases.

A general formulation of the vertical partitioning problem is the following: Given a set of relations $\mathcal{R} = \{R_1, R_2, ..., R_n\}$ and a set of queries $Q = \{Q_1, Q_2, ..., Q_m\}$ determine a set of relations $\mathcal{R}' \subseteq \mathcal{R}$ to be partitioned and generate a set of fragments $\mathcal{F} = \{F_1, F_2, ..., F_N\}$ such that:

- 1. Every fragment $F \in \mathcal{F}$ stores a subset of the attributes of a relation $R \in \mathcal{R}'$ plus an identifier column.
- 2. Each attribute of a relation $R \in \mathcal{R}$, is contained in exactly one fragment $F \in \mathcal{F}$. (except for the primary key).
- 3. The sum of the query costs when executed on top of the partitioned schema, $\sum cost (Q, (\mathcal{R} \mathcal{R}') \cup \mathcal{F})$ is minimized.

We expect the workload cost over the partitioned schema to be lower, because the fragments are faster to access than the original relations and queries will be able avoid accessing attributes they do not use. We define the Query Access Set (QAS) of a query Q with respect to a relation R (QAS(Q, R)), as the subset of R's attributes referenced by Q. In the ideal case, where for all query pairs $Q_i, Q_i, QAS(Q_i, R) \cap QAS(Q_i, R) = \emptyset$, the solution to the vertical partitioning problem would be to simply generate a fragment F for each distinct QAS in the workload. Then, each query would have to access a single fragment containing exactly the attributes it references, resulting in minimal I/O requirements. Realistically, however, the workload will contain overlapping QAS. In this case, "clean" solutions to the vertical partitioning problem are not feasible.

Consider the example in Figure 1(a), drawn from a simplified astronomical database. Our database consists of a single table (*Objects*) that stores astronomical objects (galaxies and stars). Our workload consists of queries Q1,Q2,Q3, shown in the figure with their QAS. Figure 1(b) shows one possible solution for vertically partitioning *Objects* into 3 fragments (O1,O2,O3). Q1 needs to access only O1, minimizing its I/O requirements. Since the attribute TYPE exists in all QAS, queries Q2 and Q3 will have to access fragment O1 in addition to O2 and O3 and perform the necessary joins. Also, since QAS(Q2) \cap QAS(Q3) = {MAG}, Q2 will have to access fragment O3 to obtain its missing attribute, performing an additional join. Alternatively, merging some of the O1,O2,O3 would result in lower joining overheads, but the queries would

have to access a larger number of additional attributes and the I/O cost would increase.

The previous example demonstrates that overlapping QAS in a workload reduce the efficiency of vertical partitioning, because it is impossible to avoid additional joins for some of the queries in the workload. Often, however, much of the overlap implied by comparing the QAS is not real. Consider, for instance, that in the previous example Q1 restricts its search to objects of type "Star" (TYPE = "Star"), whereas Q2 and Q3 only care about objects of type "Galaxy" (TYPE = "Galaxy"). In this case, considering only QAS leads to "false sharing" as Q1 will process a completely disjoint set of tuples than O2 and O3. By categorically partitioning Objects we remove the overlap between QAS(Q1) and QAS(Q2) UQAS(Q3), since they now access only the categorical fragments (Figure 1 (c)). Now, the fact that Q1 needs to access attributes {TYPE, ERR} together does not affect queries Q2, Q3. In addition, we remove TYPE from the two horizontal fragments altogether. With this form of partitioning queries benefit not only from the elimination of unnecessary accesses to objects of the wrong class, but also from the removal of categorical columns. Application of categorical partitioning is the first step of the partitioning algorithm used in AutoPart.

Note that even in the categorically partitioned schema of Figure 1 (c), there is still an overlap between QAS(Q2) and QAS(Q3) on MAG. We reduce the impact of such overlaps, that cannot be removed by categorical partitioning, by allowing the replication of attributes belonging to the intersection of two or more QAS. In our example, we replicated attribute MAG in the two fragments, Galaxy1 and Galaxy2, in order to remove the remaining joins (Figure 1(d)). The resulting schema has no additional joins or

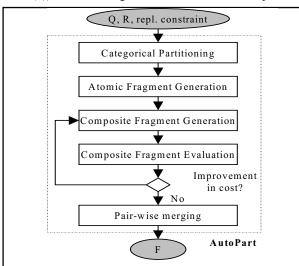


FIGURE 2: *Outline of the partitioning algorithm used by AutoPart*

unnecessary data accesses. Attribute replication is an effective way to remove the overheads introduced by overlapping QAS. To control the amount of replication introduced in the schema, we constraint the partitioning algorithm so that it uses no more than a specified amount of space for attribute replication.

4 The AutoPart Algorithm

This section describes the data partitioning algorithm used in AutoPart. The input to AutoPart is a collection of queries Q, a set of database relations \mathcal{R} , and the *replication constraint*, denoting the amount of storage available for attribute replication. The output is a set \mathcal{F} of fragments, which accelerate the execution of Q. This section presents the stages of the partitioning algorithm.

4.1 Terminology

In our model, a relation R is represented by a set of attributes, whereas a fragment F of R is represented by a subset of R. We distinguish between two kinds of fragments: atomic fragments are the "thinnest" possible fragments of the partitioned relations, and are accessed atomically: there are no queries that access only a subset of an atomic fragment. In addition, atomic fragments are disjoint and their union is equal to R. A composite fragment is the union of two or more atomic fragments. The query extent of a fragment F is the set of queries that reference it (if F is atomic) or the intersection of the sets of queries that access each of its atomic components (if F is composite).

4.2 Algorithm overview

The general structure of our algorithm is shown in Figure 2. The first step of the algorithm is to identify the categorical predicates in Q, and to partition the input relations accordingly to avoid the "false sharing" between queries that have overlapping QAS but access different object classes. In the second step, the algorithm generates an initial version of the partitioned schema, consisting only of atomic fragments of the partitioned relations. The performance of this initial version of the solution is determined by the joining overhead (since atomic fragments may often contain a single attribute).

The algorithm then improves the initial schema by forming composite fragments that reduce the joining overhead in the resulting schema but increase I/O cost: queries accessing a composite fragment don't necessarily reference all the attributes in it. Composite fragments can either replace their constituent atomic fragments in the partitioned schema, or just be appended to the schema (assuming the replication constraint is not violated). The Composite Fragment Generation module determines a set of composite fragments that should be considered for

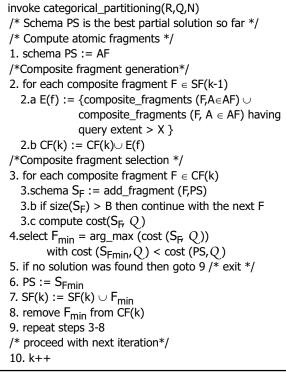


FIGURE 3: The AutoPart algorithm

inclusion in the schema, while the Composite Fragment Selection module evaluates the available options and chooses the fragments that are found to provide the highest improvements for the workload.

The algorithm iterates through the composite fragment generation and selection steps multiple times, each time expanding the fragments selected in the previous steps. The generation of fragments with an increasing number of attributes, based on the results of previous iterations, is a useful heuristic, applied also in index selection [5], to reduce the number of combination considered by the selection module. Note that the composite fragments considered may contain attributes that are also included in other fragments in the partitioned schema, thus allowing for attribute replication. When the workload cost cannot be further improved by the incorporation of composite fragments, the resulting schema is passed through a sequence of pair-wise merges of fragments, attempting to further improve performance.

The following sections present the algorithm in more detail. The algorithm's pseudocode is shown in Figure 3.

4.3 Categorical Partitioning

The categorical partitioning step first generates horizontal fragments of the partitioned relations. The partitioning depends on the existence of categorical attributes in the relations and in the workload. Categorical attributes are

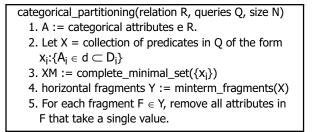


FIGURE 4: Categorical partitioning algorithm

attributes that take a small number of discrete values and are used to identify classes of objects. The basic motivation for categorical partitioning is that if queries operate on distinct classes of objects, those classes can be stored in separate horizontal fragments. The algorithm used for categorical partitioning of a relation R, under a query workload Q is shown in Figure 4. The algorithm first identifies the set of categorical attributes $\{A_i\}$ in R and their corresponding domains $\{D_i\}$ (step 1). This information can be provided either by the system's designer or the system catalog. Each query containing predicates on those attributes, defines a horizontal subset of R, containing all the objects that satisfy the predicates. The purpose of the algorithm is to determine a suitable collection of non-overlapping subsets, which will be assigned to different horizontal fragments.For this, we use the methodology developed in [3]

We can express every query predicate involving each of those attributes in the form x_i : { $A_i \in d \subset D_i$ }. Let $X = {x_i}$ be the collection of such predicates, and assume that it is *minimal* and *complete*, according to [3]. Then, the minterm predicates Y(X) [3] computed in Step 4 define a collection of non-overlapping horizontal fragments that can be used to define the horizontal fragments of R. If there exist categorical attributes Ai that take a unique value in the horizontal fragments determined, they are removed (Step 5).

4.4 Composite fragment generation

The composite fragment generation stage (Step 2, Figure 3) provides, in each iteration, a new set of composite fragments to be considered for inclusion in the schema.

The input to the stage for iteration k is the set of composite fragments SF(k-1) that were selected in the previous iteration. For the first iteration (k=1) the input to the stage is the set AF of atomic fragments.

As explained in section 4.1, the algorithm reduces the total number of composite fragments evaluated for inclusion by extending only those fragments that were selected in the previous iteration. Those fragments are extended in two ways:

- 1. By combining them with fragments in AF.
- 2. By combining them with fragments in SF(k-1)

The number of fragments generated in the initial steps of the algorithm is in the worst case quadratic to the number of atomic fragments. Depending on the size of the AF set, this number could be very large. It is possible to reduce the number of fragments generated, by selecting only those that will have the largest impact in the workload. Intuitively, a composite fragment is useful if it is referenced by many queries. The query extent of a fragment is a measure of a fragment's importance. Step 2.a prunes the fragments that are referenced by less than X queries in the workload. Pruning based on the query extent criterion reduces the set of fragments considered during the initial steps of the algorithm.

4.5 Greedy fragment selection

Given the collection of composite fragments provided by the generation stage, the selection stage (Steps 3-8 in Figure 3) greedily picks a subset of those for inclusion in the partitioned schema.

For each iteration, the selection module starts with the best "partial" schema found so far, PS, and a set of composite fragments CF(k) that must be evaluated for inclusion in the schema (step 3). The algorithm incorporates each candidate fragment in the current partial solution PS and computes the workload cost on the resulting schema (Steps 3.a, 3.b, 3.c). The fragment that minimizes workload cost is selected and permanently added to PS (Steps 6-8). The procedure is repeated until the workload cost cannot be further improved by fragments in CF(k).

The function add_fragment (Figure 5, used in step 3.a) removes all the subsets of a new fragment before adding it to the schema. This "recycling" of fragments simplifies the management of the storage space during the execution of the algorithm. If we were simply appending the new fragments to the partial solution, then the algorithm would quickly run out of space and then a separate process for removing fragments would have to be used. Using this replacement strategy , our algorithm works naturally when no replication is allowed in the partitioned schema.

Cost evaluation: Cost models

The selection module makes decisions based on the workload cost. We implemented AutoPart to utilize both a simple analytical cost model and the detailed cost estimation provided by the database system's query optimizer. The model for the cost of a query on a partitioned schema is presented in Figure 6. It captures only the parameters necessary for partitioning, like the I/O cost of scanning a table and the cost of joining two or more fragments to reconstruct a portion of the original data. In our model the I/O cost of scanning a fragment F is proportional to the number of its attributes (Step 4.a), since the number of rows in the fragments of the same relation is constant. The scaling factor S_R accounts for differences in relation sizes. The

| procedure add_fragment (schema S, fragment F) | |
|---|--|
| for each fragment $F_1 \in S$ | |
| if ($F_1 \subset F$) then remove F_1 from S | |
| S := S ∪ { F} | |
| return S | |

FIGURE 5: Procedure to add new fragments

procedure cost (workload Q, schema S)
1.repeat for each query q in Q
2. Let R = a relation referenced in q
/* compute the set of partitions Q will access */
3. P := plan (Q,S)
4. for each fragment f in P
4.a scan_cost := scan_cost + SR * | F|
5. join_cost = (|P|-1) * J
6. costR := scan_cost + join_cost
7. repeat steps 2-6 for every relation referenced in q
8. costQ := sum of costR + count(R) * J'
9. return the total cost for all queries

FIGURE 6: The model used for cost estimation

cost of joining two fragments is for simplicity considered constant and equal to J. The value of J must be carefully chosen to reflect the relative cost of joining compared to performing I/O. We computed the value of J by observing the query plans generated by the query optimizer, for various partitioned schemas.

An alternative to analytical models is the system's query optimizer. Modern optimizers utilize detailed knowledge of the query execution engine internals and of the data distributions to provide realistic cost estimates. The use of the query optimizer accounts for all the factors involved in query execution that our simple model ignores, like those affecting the joining costs. The use of the optimizer removes the constant join cost assumption of our model and takes into account factors like the existence of different join algorithms and the influence of predicate selectivities.The main disadvantage of using the query optimizer compared to an analytical cost model is that query optimization, applied repetitively, increases the running time of our tool.

4.6 Use of randomized algorithms

The fragment selection module (Section 4.5) uses a greedy approach to decide which fragments to add to the schema at each step. Similar algorithms have been proposed for the selection of indexes or materialized views [1][5]. The advantage of a greedy algorithm is its simplicity and low complexity.

Randomized search algorithms differ from greedy search in that they do not require that the lowest-cost alternative is chosen at each step. They follow multiple random paths through the search space and therefore are less likely

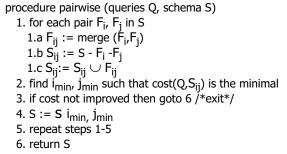


FIGURE 7: *The pairwise merging procedure*

to be "trapped" in a local minimum. We experimented with Simulated Annealing and Iterative Improvement [12] versions of the composite fragment selection module with very similar to those obtained using greedy selection. It part of our future work to determine when a randomized algorithm is preferable.

4.7 Pairwise merging

The final part of the algorithm (Figure 7) is intended to improve the solution obtained by the greedy fragment selection through a process of pairwise merges. The algorithm merges pairs of fragments from the solution obtained so far and evaluates the impact of the merge on the workload. Merges that improve workload cost are incorporated in the solution. The loop in steps 1-5 terminates when the solution cannot be further improved. Note that merging does not increase the size of the solution. We use the pair-wise merging process to capture the most important of those composite fragments that were not considered by the algorithm, because they were omitted by the fragment selection process.

5 System Architecture

This section describes the functional blocks of the automated schema partitioning tool, depicted in Figure 8. The system implementation was done using Java (JDK 1.4) and JDBC and the DBMS is SQL Server 2000.

QUERY PARSER. This module receives as input the original queries (*Q*) and the tables to partition ($\{R\}$). Its output is the queries in a parsed representation (Q_P)

TABLE DESIGNER. The Table Designer module is the heart of the schema design tool. It receives as input the set of parsed queries (Q_P) and the original schema definition (W_{ORIG}) , and applies the vertical partitioning algorithms of Section 4. Its output is a set of candidate partitioned schemas $(\{W_{PART}\})$ to be evaluated by the query optimizer.

QUERY REWRITER. The rewriter uses each partitioned schema definition (W_{PART}) and the set of parsed queries (Q_P) to produce a set of equivalent rewritten queries (Q_R) that can access the fragments in W_{PART} .

DBMS INTERFACE. This is a JDBC interface to the database currently hosted by the SQL Server. The interface executes table and statistics creation statements according to W_{PART} . To accurately estimate query costs, our tool provides the query optimizer with the correct table sizes and statistics for the partitioned schema. Since it is impractical to populate the tables for each candidate schema, we estimate table sizes and copy the estimates to the appropriate system catalog tables, for the optimizer to access. In addition, we compute statistics for each column in the original, unpartitioned tables and reuse that information for the evaluated partitions. To test our *virtual* table generation method, we actually implement the partitions recommended by our tool and find that the cost estimates obtained by it match those obtained from the real database.

We found that in order for the virtual and real cost estimates to agree, the statistics must be generated using full data scans and not by random sampling.

SYSTEM CATALOG The DBMS catalog stores information like table sizes, row sizes and statistics. To facili-

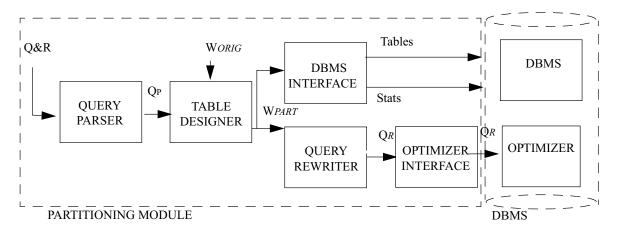


FIGURE 8: Partitioning tool architecture.

tate query cost estimation, we update the system catalog tables with information reflecting the new schemas.

OPTIMIZER INTERFACE. This JDBC interface receives as input the rewritten queries (Q_R) and uses the query optimizer to obtain query plan information and cost estimates.

We deployed our partitioning tool as a web application, that runs independently of the database server component. We provide the input (query workload and tables to be partitioned) through a simple web interface. Our tool can (through standard JDBC) access remote databases to obtain the original schemas, modify their structure and obtain cost estimates for alternative solutions

6 Experimental Evaluation

We present experimental results on (a) the performance of AutoPart without indexes and (b) the benefits of partitioning in the presence of indexes and updates.

6.1 Experimental setup

Our experiments use the Sloan Digital Sky Survey (SDSS) database [18][9], running on SQL Server 2000. The machine we use for the experiments is a workstation with a single 1-GHz Athlon CPU, 512 MB of main memory and two 120-GB IDE disks.

The SDSS database comprises 39 tables. The central "catalog" table, *PHOTOOBJ* (22GB), describes each astronomical object using 369 mostly numerical attributes. The second largest table is *NEIGHBORS* (5GB), which is used to store spatial relationships between neighboring objects. It essentially contains pairs of references to neighboring *PHOTOOBJ* objects and additional attributes, such as distance. Both tables are clustered on their primary key, which consists of application-specific object identifiers. We use AutoPart on *PHOTOOBJ* and *NEIGHBORS*, since they are exclusively responsible for the workload's I/O cost.

The SDSS workload consists of 35 representative SQL queries, reflecting the kind of processing that is useful for astronomers. Most queries are sequential scans that process *PHOTOOBJ* and apply predicates to identify collections of astronomical objects of interest. 6 queries have a spatial flavor, joining *PHOTOOBJ* with *NEIGHBORS*. Only 68 of the 369 attributes in the *PHOTOOBJ* table and 5 out of the 8 attributes in *NEIGHBORS* are actually referenced in the workload. For a fair comparison, we modified the database tables before our experiments, so that they only contain the attributes actually referenced in the workload. We present our performance results in terms of the estimated execution time provided by the query optimizer. The speedup of a query is defined as

s = 1 - (query_cost_optimized)/ (query_cost_original).

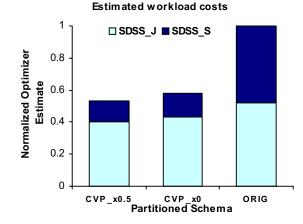


FIGURE 9: Comparison of workload costs for the two partitioned schemas (CVP_x0.5, CVP_x0) and the original (ORIG). AutoPart improves scan-bound (SDSS_S) queries by 3x. Join-bound queries (SDSS_J) improve by up to 24% (for CVP_x0.5).

To realistically evaluate the full impact of data partitioning in the presence of indexes we include an update workload (SDSS_U). SDSS_U consists of two insertion statements (SQL *INSERT*), that simulate the insertion of new data in the system's two largest tables. The statements in SDSS_U simply append 800,000 and 5,000,000 tuples in the *PHOTOOBJ* and *NEIGHBORS* tables respectively, corresponding to 6% and 4.5% of their current contents.

6.2 Experimental results

6.2.1 Evaluation of partitioning

This section demonstrates that AutoPart significantly improves query execution without the use of any indexes. We derive two partitioned schemas, CVP_x0 and CVP_x0.5, through categorical and vertical partitioning, without and with replication respectively. In the attribute replication case, we set a storage upper bound for the replication columns equal to 1/2 the original database size.

For our discussion, we categorize the SDSS queries into two groups. The *join-bound* group (SDSS_J) consists of four queries, whose execution is bounded by expensive joins among several instances of *PHOTOOBJ* and *NEIGHBORS*. SDSS_J queries account for 47% of the total workload cost. The *scan-bound* group (SDSS_S) includes 31 queries, dominated by table scans. Partitioning improves SDSS_S queries, since it significantly reduces their I/O requirements. SDSS_J queries benefit less, since the joins are their dominant operators.

Figure 9 shows the estimated workload performance distinguishing between the two query groups, SDSS_S and SDSS_J. The schema with replication (CVP_x0.5) performs better than the schema without (CVP_x0). The

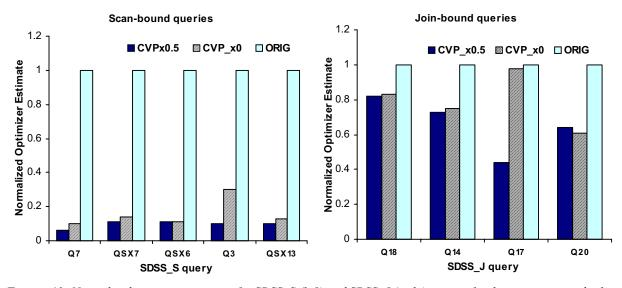


FIGURE 10: Normalized optimizer estimates for SDSS_S (left) and SDSS_J (right) queries for the two partitioned schemas (CVP_x0.5, CVP_x0) and the original (ORIG). AutoPart improved queries in the SDSS_S group by an order of magnitude. Queries in the SDSS J group where improved from 2% to more than 2x (Q17 for CVP_x0.5).

overall performance improvement is 47% and 43% respectively. Queries in the SDSS_J group benefit less, 19% and 24% respectively, while the improvements for the SDSS_S queries are 69% and 72%. Overall, replication improved partitioning performance by 10%.

Figure 10 shows normalized optimizer estimates for queries in the SDSS_S (left) and in the SDSS_J (right) groups. The performance improvement for most of the queries in the SDSS_S group is an order of magnitude. Query performance in the SDSS_J group improves from 2% (Q17, CVP_x0) to more than 2x (Q17, CVP_x0.5).. Partitioning improved the performance of all the SDSS queries, by significantly reducing their I/O costs. The schema with attribute replication offers better performance, at the expense of additional space

6.2.2 Indexing a partitioned schema

This section shows the benefits of partitioning even compared to an unpartitioned schema with indexes. We design indexes using the Index Tuning Wizard in SQL Server 2000. We allow unlimited storage for indexes, but add updates (SDSS_U) to the input workload. The cost of the SDSS_U workload increases considerably with every new index built, since each new index requires the updated data to be properly ordered. Since the partitioned schemas are already optimized for the particular workload, they will require much less indexing effort, offering better performance for both retrieval and update statements.

Figure 11 shows the total workload cost when using the indexed original (I_ORIG) and partitioned schemas (I_CVP_x0.5 and I_CVP_x0) for all statement groups. Due to the effectiveness of partitioning the partitioned schemas use fewer and smaller indexes. Because of the reduced. indexing requirements, workload (SDSS_U) shows a dramatic 5x improvement. Despite the fewer indexes, queries in the SDSS_S class improve by 20%, because of the combined effect of partitioning and indexing. The performance improvement is similar for the replication and the no-replication case, because indexes mitigate any performance differences. Overall, partitioning improves query execution performance even in the presence of indexes, by approximately 45%.

Figure 12 shows the total amount of storage allocated for the I_ORIG and the two partitioned schemas, broken

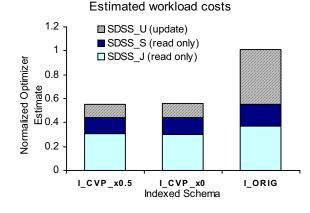


FIGURE 11: Workload costs for the original (ORIG) and the partitioned schemas (I_CVP_x0.5, I_CVP_x0). The update workload (SDSS_U) improves by 5x, while queries improve by up to 20% (SDSS_S).

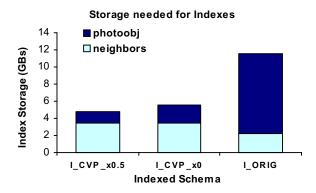


FIGURE 12: Amount of storage needed for indexes built on the two largest tables (PHOTOOBJ, NEIGHBORS) for the original (I_ORIG) and the two partitioned schemas (I_CVP_x0, I_CVP_x0.5).

down into the storage required to index the two main tables. The 'covering' indexes (Section 2.2) built on the un-partitioned schema requre additional space equal to the original dataset sizeThe partitioned schemas require about half the space. According to Figure 12, the original schema relies on heavily indexing *PHOTOOBJ* for performance. In comparison, because of the performance benefits of partitioning *PHOTOOBJ*, the partitioned schemas require 7 and 4 times less storage to index *PHOTOOBJ*. Instead of heavily indexing *PHOTOOBJ*, the partitioned schemas allocate some more space for the efficient indexing of *NEIGHBORS*.

The experimental results in this section demonstrate that partitioning has a performance impact even when compared to an indexed schema. The reason is that heavily indexing the database tables has a detrimental effect on update performance. Partitioning reduces the indexing requirements of the resulting schema, resulting in improvements in both update and query execution performance.

7 Conclusions

Database applications that use multi-terabyte datasets are becoming increasingly important for scientific fields such as astronomy and biology. In such environments, physical database design is a challenge. We propose AutoPart, an algorithm that automatically partitions database tables utilizing prior knowledge of a representative workload. AutoPart suggests an alternative, high-performance schema that executes queries faster than the original one and can be indexed using a fraction of the space required for indexing the original schema. To evaluate AutoPart, we build an automated schema design tool that interfaces to commercial database systems. The paper describes our algorithm, the system architecture, and experimental results using the Sloan Digital Sky Survey database.

8 References

- Agrawal S., Chaudhuri S. and Narasayya V., "Automated Selection of Materialized Views and Indexes for SQL Databases". VLDB 2000.
- [2] Boncz.P., Wilschut.A., Kersten.M. "Flattening an Object Algebra to Provide Performance", Proceedings of ICDE, February 1998, Orlando, Florida.
- [3] Ceri S., Negri M., Pelagatti G. "Horizontal Data Partitioning in Database Design", SIGMOD 1982.
- [4] Chatziantoniou D., Ross K.A."Groupwise Processing of Relational Queries", Proceedings of the 1997 VLDB Conference.
- [5] Chaudhuri S., Narasayya V., "An Efficient Cost-Driven Index Selection Tool for Microsoft SQL Server". Proceedings of VLDB 1997.
- [6] Copeland G.P and Khoshafian S.F. "A Decomposition Storage Model". SIGMOD 1985.
- [7] Cornell D.W., Yu P.S., "A Vertical Partitioning Algorithm for Relational Databases", ICDE 1987.
- [8] Finkelstein.S et. al. "Physical Database Design for Relational Databases". TODS 13(1) (1988).
- [9] Gray J., Slutz D., Szalay A., Thakar A., Kuntz P., Stoughton C., "Data Mining the SDSS SkyServer Database,"MSR TR 2002-1, pp1-40, 2002.
- [10] Hammer M., Niamir B. "A Heuristic Approach to Attribute Partitioning". SIGMOD 1979.
- [11] Hoffer J.A., Severance D.G., "The Use of Cluster Analysis in Physical Database Design". VLDB 1975.
- [12] Ioannidis Y., Kang Y.C., "Randomized Algorithms for Optimizing Large Join Queries", in Proc. SIGMOD 1990.
- [13] Lohman G, Valentin G, Zilio D., Zuliani M., Skelly A., "DB2 Advisor: An Optimizer Smart Enough to Recommend its Own Indexes". ICDE 2000.
- [14] Navathe S., Ceri G., Wiederhold G., Dou. J., "Vertical Partitioning Algorithms for Database Systems. ACM TODS, 9(4), 680-710, 1984.
- [15] Navathe S., Ra M., "Vertical Partitioning for Database Design: A Graphical Algorithm". SIGMOD 1989.
- [16] Ravishankar Ramamurthy, David J. DeWitt, Qi Su. "A Case for Fractured Mirrors", VLDB 2002.
- [17] Rao J., Zhang C., Lohman G., Megiddo N., "Automating Physical Database Design in a Parallel Database System". SIGMOD 2002.
- [18] Szalay A., Gray J., Thakar A., Kuntz P., Malik T., Raddick.J, Stoughton C., Vandenberg J., "The SDSS SkyServer – Public Access to the Sloan Digital Sky Server Data", SIGMOD 2002.
- [19] Teorey T, Fry P.J., "The Logical Access Record Approach to Database Design", ACM Computing Surv. 12(2):179-211 (1980).
- [20] Tsatalos D.,Solomon M.,Ioannidis Y., "The GMAP: A Versatile Tool for Physical Data Independence", VLDB 1994
- [21] Zhou J., Ross K.A, "A Multi-Resolution Block Storage Model for Database Design", Proceedings of the 2003 IDEAS Conference, July 2003.